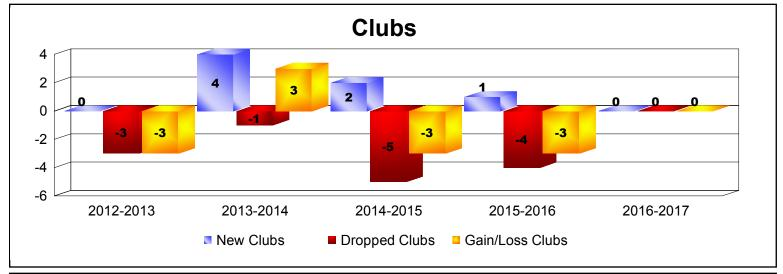
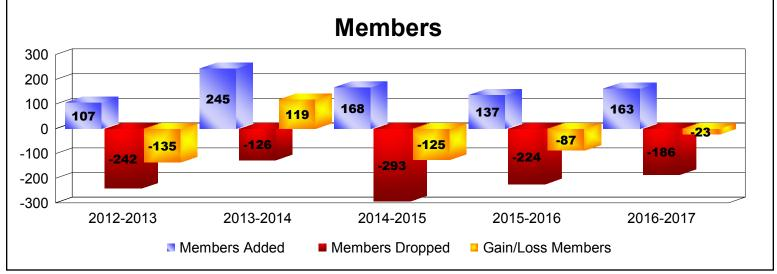
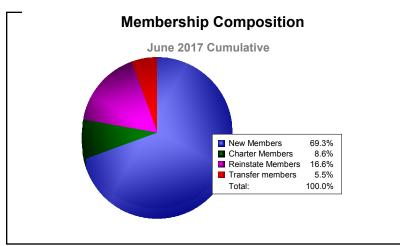
District 117 A

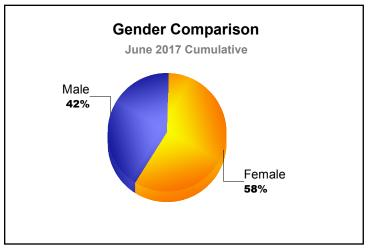
As of June 2017 Cumulative

Year	New Clubs	Dropped Clubs	Gain/ Loss Clubs	New Members	Charter Members	Reinstate Members	Transfer Members	Total Member Added	Total Members Dropped	Gain/ Loss Members
2012-2013	0	-3	-3	86	0	2	19	107	-242	-135
2013-2014	4	-1	3	114	112	4	15	245	-126	119
2014-2015	2	-5	-3	70	89	0	9	168	-293	-125
2015-2016	1	-4	-3	73	53	7	4	137	-224	-87
2016-2017	0	0	0	113	14	27	9	163	-186	-23
Average	1	-3	-1	91	54	8	11	164	-214	-50









MBR0065 Page 1 of 1 7/21/2017 12:49:49PM